





YOUR DESTINATION FOR INTERIOR LININGS

Interior wall and ceiling linings create the backdrop for your space to which finishes, furniture and textiles are added to create an overall design style and aesthetic. They can act as a blank canvas or create feature, character and interest.

Here at PlaceMakers we have a comprehensive range of quality wall and ceiling linings that are suitable for various applications in both residential and commercial environments. We can help you get the most out of your space from creating warmth, scale or texture to selecting durable, low maintenance products.

THE GROUND RULES

Before you start any project, be sure the finished job will comply with the New Zealand Building Code and council regulations. For full information, consult your local council.

Front cover photo shows San Selmo Reclaimed in Reclaimed Original IMAGE COURTESY OF THE BRICKERY

Image shown features Laminex – Seratone Aqua in Herringbone

ICONS KEY



































6 COMPARISON CHART

SECTION 1: INTERIOR WALL & CEILING LININGS

10 WINSTONE WALLBOARDS GIB STANDARD & AQUALINE

WINSTONE
WALLBOARDS GIB
NOISELINE & FYRELINE

JAMES HARDIE VILLABOARD

I**o** Bbi redline plywood

BBI BLONDELINE PLYWOOD

20 PINE INTERIOR PANELS

JAMES HARDIE
HARDIEGROOVE

24

LAMINEX SERATONE

CLASSIC & SPECIALTY

26LAMINEX SERATONE AQUA

28 JAMES HARDIE HARDIEGLAZE

30
JAMES HARDIE INVIB

32 LAMINEX MELTECA

LAMINEX MELTECA F

SURROUND BY LAMINEX 38
HALLMARK

HERMPAC CEDAR PANELLING

HERMPAC AMERICAN
WHITE OAK PANELLING

HERMPAC DURALARCH PANELLING

HERMPAC ASHIN PANELLING

ABODO VULCAN PANELLING

50 FORMAN VIRO

52 LAMINEX LAMINAM

PSP DUMAWALI

NZ BRICK DISTRIBUTORS

LP CEMINTEL TERRITORY

THE BRICKERY CLAY
BRICKS

GB MASONRY HONED BLOCKS

GB MASONRY BREEZE
BLOCKS

FINISHING TOUGHES

66

MOULDINGS

68
PAINT
70

DESIGN PLANNER



Products featured may not be stocked in all stores but can easily be ordered in for you. The colour, texture or finish of these products may differ slightly from that advertised due to printing process or raw material variations.

The information contained in this catalogue is intended to provide general assistance to those interested in home improvement projects. Whilst care has been taken in providing the advice and recommendations in this catalogue, PlaceMakers takes no responsibility for the accuracy or completeness of it. PlaceMakers excludes all liability in relation to the statements and information provided in this catalogue.

WALL & CEILING LINING COMPARISON GUIDE

	MPARISON	Residential	Commercial	Interior	External	Exterior Claddin	Wet Area	Wall	Ceiling	Splashback	Raw/Unprimed	Preprimed/ Prestained
PAGE	PRODUCT	R			Ď	ũ	3			S		P. P.
10	Winstone Wallboards GIB Standard	/	/	/				/	/		/	
10	Wintsone Wallboards GIB Aqualine	/	/	/			/	/	/		/	
12	Winstone Wallboards GIB Noiseline	/	/	/				/	/		/	
12	Winstone Wallboards GIB Fyreline		/					/	/		/	
14	James Hardie Villaboard	/	/	/	EAVES & SOFFITS		/	/	/	/		
16	BBI Redline Plywood	/	/	/				/	/		/	
18	BBI Blondeline Plywood	/	/	/				/	/		/	
20	Pine Interior Panels	/	/	/				/	/		/	/
22	James Hardie HardieGroove	/	/	/	EAVES & SOFFITS		SEMI- WET	/	/	/		
24	Laminex Seratone Classic & Specialty	/	/	/			/	/	/	/		
26	Laminex Seratone Aqua	/	/	/			/	/		/		
28	James Hardie HardieGlaze	/	/	/			/	/	/	/		
30	James Hardie Invibe	/	/	/			/	/	/	/		
32	Laminex Melteca	/	/	/				/				
34	Laminex Melteca FR	/	/	/				/				
36	Surround by Laminex	/	/	/				/				/
38	Hallmark Decoforme	/	/	/				/	/			
40	Hermpac Cedar Panelling	/	/	/	SOFFITS			/	/		/	ON REQUEST
42	Hermpac American White Oak Panelling	/	/	/				/	/		/	ON REQUEST
44	Hermpac DuraLarch Panelling	/	/	/	SOFFITS			/	/		/	ON REQUEST
46	Hermpac Ashin Panelling	/	/	/				/	/		/	ON REQUEST
48	Abodo Vulcan Panelling	/	/	/	SOFFITS			/	/		/	
50	Forman Viroc	/	/	/		/	/	/	/	/		
52	Laminex Laminam	/	/	/	/		/	/		/		
54	PSP Dumawall	/	/	/			/	/		/		
56	Cemintel Territory	/	/	/	/	/	/	/	/	/		
58	The Brickery Clay Bricks	/	/	/	/	/	/	/				
60	GB Masonry Honed Blocks	/	/	/	/	/	/	/				
62	GB Masonry Breeze Blocks	/	/	/	/		/	/				

Type of Building

Application

Finish

	Features & Benefits												Certification					
Prefinished	Antimicrobial	Impact Resistant	Scratch Resistant	Water Resistant	UV Resistant	Lightweight	Easy to Cut	Easy to Install	Low Maintenance	Made in NZ	Environmentally Sustainable	Non-combustible	Acoustic Rated	BRANZ	CodeMark	FSC®	PEFC"	Red List Free
						/	/	/	/	/	/			/				/
						/	/	/	/	/	/			/				/
		/				/	/	/	/	/	/	/	/	/				/
		/				/	/	/	/	/	/	/		/				/
		/	/	/	/		/	/	/			/						
		/			IF STAINED	/	/	/	/		/					/		/
		/			IF STAINED	/	/	/	/		/					/		/
						/	/	/	/	* *	/					/		
		/		/	/		/	/	/			/						
/	/			/		/	/	/	/					/				
/		/		/		/	/	/	/									
/	/		/	/			/	/	/			/						
/	/		/	/			/	/	/									
/		/	/		/	/	/	/	/	/	/					WHEN PRESSED ON MDF		
/		/	/		/	/	/	/	/	/	/	/						
						/	/	/	/			/						
/			/	/	/	/	/	/	/		/	/					/	
		/			/	/	/	/	/	/							/	/
		/			/	/	/	/	/									/
		/			/		/	/	/	/						/		/
		/			/	/	/	/	/	/	/						/	
*				/	/	/	/	/	/	/	/					/		/
/				/			/	/	/			/	/					
/		/	/	/	/	/			/		/	/						
/		/	/	/	/	/	/	/	/									/
/	/	/	/	/	/	/	/	/	/			/			/			
/	/	/	/	/	/		/	/	/	/		/	/	/				
/		/	/	/	/		/	/	/			/						
/		/	/	/	/		/	/	/			/						





INTERIOR WALL & CEILING LININGS

Interior wall and ceiling linings create the backdrop for your space to which finishes, furniture and textiles are added to create the overall design style and aesthetic. They can act as a blank canvas or create feature, character and interest.

Image shown features Forman Building Systems — Viroc



GIB® STANDARD AND WET AREA SYSTEMS

GIB® Standard Plasterboard:

Made in New Zealand since 1927 GIB® Standard Plasterboard is a high quality, cost effective interior wall and ceiling lining. GIB® Standard Plasterboard provides excellent uniformity to help achieve a consistent quality finish throughout the building.

- Flat and uniform surface for a consistent, high quality finish
- Robust, fibreglass reinforced composite core for strength and flexibility
- Easy screw bedding for quick installation
- Strong and rigid with low sag for easy sheet lifting and flat ceilings
- 1350mm wide options for less sheet joins in high stud buildings

GIB® Wet Area Systems:

Wet areas such as bathrooms, laundries and kitchens are more vulnerable to the effects of steam and moisture. GIB Aqualine® with its moisture resistant core helps prevent moisture being absorbed through to the framing where it can cause real damage.

- Contains moisture resistant polymers to help prevent moisture penetration
- Robust, fibreglass reinforced composite core for strength and flexibility
- Easy screw bedding for quick installation
- Strong and rigid with low sag for easy sheet lifting and flat ceilings
- 1350mm wide options for less sheet joins in high stud buildings

APPLICATIONS: Interior wall and ceiling linings

SIZING: 2400, 2700, 3000, 3300, 3600, 4200, 4800 & 6000 ×1200×10mm, 2400, 2700, 3000, 3300, 3600, 4200, 4800 & 6000 ×1200×13mm

WARRANTY LENGTH: Minimum 10 years

FEATURES & BENEFITS







SUITABLE AS A CEILING LINING



SUITABLE FOR WET AREA USE*








CERTIFICATION





*GIB Wet Area Systems only.







GIB® NOISE AND FIRE CONTROL SYSTEMS

GIB Noise Control® Systems:

A combination of products and building practices to reduce sound transmission between rooms and floors. GIB Noiseline®/ Braceline® plasterboard with its extra dense core helps makes it more efficient at helping block out unwanted noise.

- High performance plasterboard designed specifically for reducing the level of sound transmission between rooms
- Its higher density core can reduce noise transmission between rooms and also between floors in two storey homes
- Other benefits of this product are its 30 and 60 minute fire ratings when used in fire systems and its increased strength and stiffness gives a more solid wall or ceiling

GIB® Fire Rated Systems:

Provides comprehensive guidance to help achieve fire protection for walls, floor/ceilings, and structural steel. GIB Fyreline® plasterboard includes a high density, modified core to resist exposure to fire longer than standard plasterboard.

- Contains a high density, modified core to resist exposure to fire longer than standard plasterboard
- GiB® Fire Rated Systems provide 30 minute to 4 hour fire protection

APPLICATIONS: Interior wall and ceiling linings

SIZING:

2400, 2700, 3000, 3600 & 4800 ×1200×10mm, 2400, 2700, 3000, 3600 & 4800 ×1200×13mm, 2400, 2700, 3000, 3600 & 4800 ×1200×16mm, 2400, 2700, 3000, 3600 & 4800 ×1200×19mm

WARRANTY LENGTH: Minimum 10 years

FEATURES & BENEFITS













EASY TO CUT

CERTIFICATION













JAMES HARDIE VILLABOARD™ LINING

Whether your home is full of energetic kids or sees a lot of weekend entertaining, Villaboard™ Lining is a substrate that resists damage from moisture and impact.

Villaboard™ Lining is a high performance fibre cement board that creates a seamless flat surface which can be painted, wallpapered or tiled to provide a variety of looks.

It's exceptionally strong and ideal for use under tiles and offers you high impact resistance on its own too. Villaboard™ Lining is also suitable for wherever major impact resistance is needed, such as high-traffic hallways and garages.

- Durable internal lining suitable for wet areas such as bathrooms and laundries
- Creates suitable surface for tiles, paint or wallpaper
- Up to 60 minute fire resistance rating (FRR) can be achieved as per the Fire and Acoustic Design Manual by James Hardie
- · Long edges recessed for easy flush-jointing
- Reliable impact resistant lining. Ideal for wall lining in applications where walls are prone to damage
- Suitable for both commercial and residential internal uses
- Resistant to fire, rot resistant and resistant to moisture damage
- Can be cut to size easily with the Hardie[™] Knife, minimising dust on site
- Classified as non-combustible material

APPLICATIONS: Suitable as an interior wall lining in bathrooms, laundries and kitchens or high impact areas such as hallways, garages and rumpus rooms or externally on eaves and soffits

SIZING: 2 edge recessed: 2400×1200×6mm, 3000×1200×6mm, 2400×1200×9mm, 2700×1200×9mm, 3000×1200×9mm,

Square edge: 2400×1200×6mm, 3000×1200×6mm,

2400×1200×9mm, 3000×1200×9mm

WARRANTY LENGTH: 15 years



SUITABLE UNDER UV EXPOSURE



LOW MAINTENANCE



SUITABLE AS A CEILING LINING



SUITABLE FOR WET AREA USE



EASY T



WATER



IMPACT RESISTANT



EASY TO CUT



FIRE RATED (GROUP 1-5







BBI WOOD PRODUCTS REDLINE FSC® (POPLAR CORE) PLYWOOD

Redline plywood is a strong, durable, economical product ideal for interior linings and where a natural finish is desired.

- · An economical plywood with an attractive face
- A popular choice of use in linings, furniture and joinery
- Can be finished with stain, polyurethane, oil or paint
- Strong enough to hang shelving, tools and bicycles and takes knocks well making it ideal for industrial buildings and garages
- Red List Free and 100% FSC® certified sourced from responsibly managed forests which are independently audited

APPLICATIONS: Interior wall and ceiling linings

SIZING: 2400×1200×4mm, 2400×1200×6mm,

2400×1200×9mm, 2400×1200×12mm, 2400×1200×18mm & 2700×1200×9mm

WARRANTY LENGTH: 10 years













EASY TO CUT


CERTIFICATION













BBI WOOD PRODUCTS BLONDELINE BIRCH FSC® (POPLAR CORE) PLYWOOD

This light, creamy hardwood veneer is pressed onto a poplar core giving it an appealing aesthetic while keeping the cost of the product to an affordable level.

- Cost-effective interior lining solution no stopping or sanding required
- Pre-sanded faces take stain, polyurethane, oil and paint well
- Strong enough to hang shelving, tools and bicycles and takes knocks well
- Red List Free and 100% FSC® certified sourced from responsibly managed forests which are independently audited

APPLICATIONS: Interior wall and ceiling linings **SIZING:** 2400×1200×9mm, 2400×1200×12mm

WARRANTY LENGTH: 10 years















CERTIFICATION











PINE INTERIOR PANELS

The Pine Interior range of plywood panels achieve the authenticity inherent to genuine wood products. The outcome is the creation of spaces characterised by warmth and feeling that Kiwis can enjoy either at home or work.

Available in textured or natural face appearance with either classic or grooved profile, the Pine Interior Panels range is suitable for a variety of residential and commercial settings, styles and finishes.

- The Pine Interior Panels range are manufactured from sustainably managed plantation pine which ensure they have very low impact on the environment
- The untreated range is suitable for staining, painting or clear coating
- The Pine Interior Panels range is easy to install

APPLICATIONS: Interior wall and ceiling linings

SIZING: Various

FEATURES & BENEFITS











EASY TO CUT

CERTIFICATION



*Select Pine Interior Panel products are available pre-primed.









HARDIE™ GROOVE LINING BY JAMES HARDIE

Hardie™ Groove Lining lets you add a unique tongue and groove look to your walls and ceilings. Made of tough fibre cement board, it adds durability as well as timeless charm. It's a flat sheet that has vertical V-shaped grooves carved into its face. It is sanded smooth and can be painted any colour you choose to create the traditional look of tongue and groove panels.

- Resistant to fire, rot resistant and resistant to moisture damage
- Easy and fast to install, paint and stain
- Can be cut to size easily with the Hardie™ Knife, minimising dust on site
- · Sheets have a half groove lengthways along the edge to provide concealed joints
- Outstanding impact resistance, making it ideal where walls are prone to damage
- Can be painted any colour, even darker shades
- Classified as non-combustible material
- Low maintenance

APPLICATIONS: Suitable for semi-wet areas such as bathrooms, kitchens and laundries, interior wall or ceiling linings and externally on eaves and soffits

SIZING: 2400×1200×7.5mm & 2700×1200×7.5mm

WARRANTY LENGTH: 15 years



SUITABLE UNDER UV EXPOSURE



LOW MAINTENANCE



SUITABLE AS A CEILING LINING













Lami

LAMINEX™ SERATONE® CLASSIC & SPECIALTY

Seratone vertical solutions consist of a range of prefinished panels and jointing options setting the tone for inspiring and creative designs for over 30 years. Seratone colour palettes are specifically designed to complement other contemporary materials such as timber, wood veneer, laminates, glass, granite, steel and paint as well as each other.

- Antimicrobial
- Lightweight
- Easy to clean

APPLICATIONS: Vertical interior wall linings, wet wall linings, kitchen splashbacks

SIZING: Classic Polar only: 2400×900×4.5mm, Classic: 2400×1200×4.5mm, Classic Polar & Specialty range only: 2700×1200×4.5mm

WARRANTY LENGTH: 15 year limited warranty













LIGHTWEIGHT









CERTIFICATION







Laminex

LAMINEX™ SERATONE® AQUA

Seratone Aqua is a compact panel suitable for interior wet and dry applications like bathroom and shower recess panelling, kitchen splashbacks and laundry walls. Whether you want to create a simple backdrop or spruce up a tired bathroom, Seratone Aqua can create a stylish yet functional solution.

- Easy to clean
- Impact resistant
- Grout free
- Lightweight

APPLICATIONS: Vertical interior wall linings, wet wall linings, kitchen splashbacks

SIZING: 2400×1200×4.5mm, Polar White Gloss only:

2700×1200×4.5mm

WARRANTY LENGTH: 15 year limited warranty











PASV IO















HARDIE™ GLAZE LINING BY JAMES HARDIE

Hardie[™] Glaze Linings are pre-finished panels manufactured on a durable fibre cement board. They are a hard wearing internal wall lining that will create an easy clean ceramic look. Hardie™Glaze Linings are produced using a UV coating technology. The paint contains no VOC's and is fully cured using UV light.

- Resistant to fire, rot resistant and resistant to moisture damage
- Hard wearing coating is durable and light scratch resistant
- Easy to install straight onto framing or over existing linings
- **Antimicrobial protection**
- Low maintenance and easy to clean
- A range of jointers are available in white PVC or aluminium, providing various design options for integrating joins

APPLICATIONS: Interior wall and ceiling linings. Suitable for use in wet, semi-wet or dry areas such as bathrooms, ensuites, toilets, kitchens, shower rooms and changing rooms

SIZING: Hardie[™] Glaze Smooth Lining: 2400×900×4.5mm, 2400×1200×4.5mm, Hardie™ Glaze Premium Lining: 2400×1200×6mm, 2700×1200×6mm, Hardie™ Glaze Tile Lining: 2400×1200×6mm

WARRANTY LENGTH: 15 years































JAMES HARDIE INVIBE™ PANEL

Invibe™ Panels are the simple way to create vibrant, modern interior designs within your home. Invibe Panels are pre-finished panels made from premium fibre cement.

Available in 4 colours in a gloss finish, it can work with virtually any design scheme. The wall panels give a modern architectural vibe and can be used for ceilings or walls in wet and dry areas.

With the UV coating technology they are resilient enough for commercial use, so they can certainly take a little wear and tear in your home. From bathrooms to bedrooms, the lustrous finish will suit any space in your home with style.

- Resistant to fire and damage from moisture and
- Hard wearing coating offers improved chemical resistance
- Provides good resistance to abrasion, wear and light surface scratching
- Resistant to general stains
- Easy to install straight onto framing or over existing linings
- **Antimicrobial protection**
- · Low maintenance and easy to clean
- A range of aluminium jointers are available in naturally anodised and colour matched, providing various design options for integrating joins

APPLICATIONS: Interior wall and ceiling linings. Suitable for use in wet, semi-wet or dry areas such as bathrooms, ensuites, toilets, kitchens, shower rooms and changing rooms

SIZING: 2700×1200×6mm WARRANTY LENGTH: 15 years



PRE-FINISHED





SUITABLE AS A CEILING LINING



SUITABLE FOR WET AREA USE











EASY TO CUT









LAMINEX™ MELTECA

Melteca is a NZ made, high quality and durable melamine surface laminated to Superfine Particleboard or Lakepine MDF to provide a double faced, pre-finished decorative panel.

- NZ made, FSC® certified (when pressed on MDF)
- Extensive range of colours, sheet sizes & thicknesses
- Able to be pressed in 5 different finishes

APPLICATIONS: Interior wall linings

SIZING: All colours: 2440×1220×12mm, 2440×1220×16mm, 2440×1220×18mm, 3660×1220×12mm, 3660×1220×16mm & 3660×1220×18mm, Limited colours: 2440×1830×12mm, 2440×1830×16mm, 2440×1830×18mm & 3660×1830×18mm

WARRANTY LENGTH: 10 years



















EASY TO CUT







LAMINEX™ MELTECA FR

Melteca FR is a durable melamine paper laminated to a fire retardant substrate, providing a double faced, pre-finished decorative panel.

- Pressed in New Zealand
- Extensive range of colours
- · Able to be pressed in 5 different finishes

APPLICATIONS: Interior wall linings

SIZING: 2440×1220×18mm WARRANTY LENGTH: 10 years

























SURROUND by Laminex

SURROUND BY LAMINEX™

Quickly elevate your home with the versatile Surround by Laminex pre-primed MDF panels, designed for interior wall linings and feature surfaces including entrances, hallways, living rooms, and bedrooms. A more convenient and durable option than wallpaper, and a stylish alternative to plasterboard, Surround by Laminex is your quality, decorative panelling solution.

- Pre-primed face ready for your choice of paint colour
- · Tongue and groove system for easy install
- An impact resistant timber product, perfect for high traffic spaces

APPLICATIONS: Interior wall linings

SIZING: 2400×1200×12mm & 3000×1200×12mm, Classic VJ Groove 100: 2400×1200×9mm &

3000×1200×9mm

WARRANTY LENGTH: 5 year limited warranty









PRE-PRIMED













HALLMARK GROUP DECOFORME™

DecoForme[™] decorative battens provide a warm and rich textured appearance for a wide variety of panelling.

Ideal for wall and ceiling applications in either a vertical or horizontal set out, creating strong directional lines that will add a striking feature to any internal residential or commercial space.

- A pre-finished product, ready to fabricate and assemble
- Produced from PEFC, Responsible Wood and Green Tag Level A certified MR MDF E-Zero substrate
- Selected colours are also available in matching low pressure laminate and internal doors
- Group 3 fire rating AS/NZS 3837:1998, ISO5660-1:2015Pre-finished

APPLICATIONS: Front entry screens, stairwells, wall and ceiling features, kitchen island fronts

SIZING: 3600×38×17mm, 3600×65×31mm, 3600×70×50mm, 3600×100×50mm

WARRANTY LENGTH: Residential 5 years, commercial 1 year



















HERMPAC WESTERN RED CEDAR PANELLING

Western Red Cedar has all the natural beauty and warmth that will turn your house into a home. This aesthetic transfers easily from external to internal applications. With a range of traditional TG&V profiles, to the more contemporary square negative details, Hermpac's Cedar panelling and sarking will create that sought after good-looking transitional flow from the outside in, and vice versa. Add further impact with our range of pre-coated quality stains and oils in your favoured colour choice.

- Easy to install
- Beautiful
- Versatile
- Durable

APPLICATIONS: Wall and ceiling panelling

SIZING: 59-184mm cover

WARRANTY LENGTH: 15 year durability











EASY TO INSTALL





CERTIFICATION













HERMPAC AMERICAN WHITE OAK

American White Oak is a popular choice for interior wall and ceiling panelling throughout many areas of the house. Striking results ranging from edgy contemporary looks through to warm relaxed and cosy charm are all achievable.

- Easy to install
- Large range of grades
- Versatile
- Durable
- · Matches in well with Oak flooring

APPLICATIONS: Wall and ceiling panelling

SIZING: 59-184mm cover

WARRANTY LENGTH: 15 year durability











PRE-FINISHEI







CERTIFICATION











HERMPAC DURALARCH PANELLING

Look no further than DuraLarch panelling if you are after the traditional 'V' groove or an edgy negative detail look. With an attractive grain and tight bound knots, DuraLarch panelling will add a rustic, natural charm to your house or project.

- Easy to install
- Rustic
- Versatile
- Durable

APPLICATIONS: Wall and ceiling panelling

SIZING: 59-133mm cover

WARRANTY LENGTH: 15 year durability


















CERTIFICATION















HERMPAC ASHIN PANELLING

Boasting a natural, warm blonde colour, Ashin is an excellent interior design choice when it comes to feature panelling. Linear grain and minimal colour variation across the panels will assist in achieving the chosen shade for your residential or commercial project.

- Easy to install
- Straight grained
- Versatile
- Durable

APPLICATIONS: Wall and ceiling panelling

SIZING: 59-184mm cover

WARRANTY LENGTH: 15 year durability











EASY TO HISTORY





CERTIFICATION











ABODO VULCAN PANELLING

Created from thermally modified NZ plantation timber, Abodo's Vulcan Panelling is a lightweight, stable sarking timber with excellent thermal characteristics. Create a feature timber ceiling or wall with the rich warmth and distinctive straight grain of Vulcan Panelling.

- Naturally durable, and contains no wood preservatives — just as nature intended
- Natural stability Vulcan Panelling is manufactured with a vertical grain orientation, which means the timber has great stability, even in harsh conditions
- Forest Stewardship Council[®] (FSC[®]) Certified — a guarantee that forest products come from responsibly managed sources, including forest management and chain of custody
- Declare certified Red List Free by the Living Futures Institute, the leading label in transparency for building products
- Free from Red List chemicals as required by the Living Building Challenge

APPLICATIONS: Soffits and interior wall and ceiling panelling

SIZING: TG9: 135×10mm, Smooth & V Groove:

175×10mm

WARRANTY LENGTH: 15 years

FEATURES & BENEFITS



SUITABLE UNDER UV EXPOSURE





SUITABLE AS A CEILING LINING



SUITABLE FOR WET AREA USE



MADE IN NEW ZEALAND







FASY TO CUT


CERTIFICATION













FORMAN BUILDING SYSTEMS VIROC

Viroc is a cement bonded particle board (CBPB) that combines the flexibility of pine wood particles with the strength and durability of cement. With the look of real concrete panels, it's the smart way to ensure interior walls make a statement in contemporary homes, hotels, restaurants, foyers and commercial fit-outs. Take your pick of textures, with the choice of a polished, raw or sanded finish in different colours. Select contrasting shades or juxtaposition concrete-look panels with other materials for elegant effect. Go understated or choose to stand out: Viroc makes it all possible.

APPLICATIONS: Interior wall and ceiling linings and exterior wall cladding

SIZING: Black Raw and Grey Polished:

3000×1250×8mm, Red Polished, White Polished and

Ochre Polished: 3000×1250×12mm

WARRANTY LENGTH: 10 years





LOW MAINTENANCE



SUITABLE AS A CEILING LINING



SUITABLE FOR WET AREA USE



SUITABLE AS A SPLASHBACK








EASY TO CUT











Lamir

LAMINEX™ LAMINAM

Laminam is a full body Italian porcelain slab, exclusively large in size, with minimal thickness and exceptional performance.

- Tension released slabs, resistant to chemicals, wear, scratches and abrasions
- Laminam is a totally natural product

APPLICATIONS: 3.5mm thickness is ideal for wall linings, low impact residential flooring and splashbacks, 5.6mm thickness is ideal for flooring, wall linings, splashbacks and cladding and 12mm XL thickness is ideal for benchtops, countertops, indoor & outdoor furniture and splashbacks

SIZING: 3000×1000×3.5mm, 3000×1000×5.6mm & 3000×1200×5.6mm

WARRANTY LENGTH: 15 years













WATER RESISTANT













PSP LIMITED DUMAWALL

DumaWall is a lightweight, easy to install waterproof wall tile. Produced with the revolutionary patented RCB® (Rigid Core Board) technology and featuring an interlocking tongue and groove system, DumaWall is durable and 100% recyclable.

DumaWall+ comes in a handy tile size of 375mm x 650mm and DumaWall XL is available in 2600mm x 900mm, making shower walls and large areas quick and simple to cover. Both Dumawall+ and DumaWall XL come in a range of contemporary colours that suit a variety of interior spaces.

- Strong & lightweight
- Virtually seamless look, no H jointers required
- Simple to install tongue & groove installation
- Waterproof
- Easy to clean
- Easy to cover over existing walls

APPLICATIONS: Interior wall lining suitable for wet areas such as showers, bathrooms, kitchens, laundry, feature walls, vanities and mirror surrounds

SIZING: Dumawall+: 650×375×5mm, Dumawall XL: 2600×900×5mm

WARRANTY LENGTH: 10 year limited warranty











SUITABLE FOR WET AREA USE



LIGHTWEIGHT















CERTIFICATION











STATE OF CLAD®

NZ BRICK DISTRIBUTORS LP CEMINTEL TERRITORY

A natural cladding range that can also be used as an interior lining. Cemintel Territory comes from the Japanese values of simplicity, nature and quality. These prefinished panels simulate materials like stone, timber, concrete and tiles, in a sophisticated way that enhances building facades and interiors, without the ongoing maintenance.

- Prefinished and available in a variety of colours and simulated textures
- Machined with a complementary tongue and groove profile that easily fit together
- Minimal ongoing maintenance required
- Platinum coating technology protects against UV damage and colour fade

APPLICATIONS: Interior wall and ceiling linings and exterior cladding

SIZING: Thickness: 16mm, Profile width: 455mm

WARRANTY LENGTH: 15 years

FEATURES & BENEFITS







SUITABLE UNDER UV EXPOSURE



LOW



SUITABLE AS A CEILING LINING



SUITABLE FOR WET AREA USI



SUITABLE AS A SPLASHBACK



LIGHTWEIGHT



EASY TO INSTALL



WATER RESISTANT



ANTIMICROBIA



SCRATCH



IMPACT



EASY TO CUT




SUITABLE A EXTERIOR

CERTIFICATION









THE BRICKERY.

THE BRICKERY CLAY BRICKS

The sustainable brick product of choice. Cool in summer, warm in winter and available in an astonishing range of colours, sizes and textures. Clay bricks are a designer's dream material.

- Cost effective and low maintenance
- **Energy efficient**
- Sustainable and fully reusable





The Brickery are the distributors of Monier & Austral Bricks

APPLICATIONS: Interior walls, suitable for kitchens, hallways, living areas, feature walls and wet areas

SIZING: Various

WARRANTY LENGTH: 100 years

FEATURES & BENEFITS







SUITABLE UNDER UV EXPOSURE





SUITABLE FOR WET AREA USE



EASY TO









IMPACT RESISTANT










thebrickery.co.nz/resources/technical/#_resourcetype=Design %20Notes

thebrickery.co.nz/wp-content/uploads/2020/10/TB-Brick-Specification-Manual.pdf

thebrickery.co.nz/wp-content/uploads/2019/10/tb-manual-13website-2019.pdf









GB MASONRY HONED BLOCKS

GB Honed Blocks are part of the Austral Masonry range of masonry blocks and come in a range of sizes and configurations. The honing process grinds 2-3mm from the block surface producing a matte exposed aggregate finish.

GB Masonry Honed Blocks are intended to be used as masonry wall systems for residential and commercial buildings, as well as internal features and intertenancy walls. All Austral Masonry Blocks are manufactured to AS/NZS 4455.1.

- Sound insulation
- Low energy costs
- Fire resistant
- Durable
- Range of colours and finishes
- Low environmental impact

APPLICATIONS: Interior walls, suitable for wet areas, kitchens, hallways, living areas, feature & intertenancy walls

SIZING: Various in 100, 200 and 300 series formats and configurations

WARRANTY LENGTH: 25 years

FEATURES & BENEFITS























bbp.style/PUBLIC/products/technical-data/australmasonry/ masonry-blocks/gb-honed.pdf

australmasonry.co.nz/images/2020_02_GB_PTS_MasonrySeries_ V01-1.pdf

cmaa.com.au/Technical/Manuals/DownloadManual/ 3?ManualName=CM03-current.pdf















GB MASONRY BREEZE BLOCKS

Contemporary colours and effortless style created in concrete. The Austral Masonry Breeze Block range has been designed to complement leading designs.

The GB Masonry Breeze Block range is currently available in seven designs which have already drawn an enthusiastic response from our customers looking for a distinctive walling option that offers a unique aesthetic and ventilation.

- Designed to last with minimal maintenance required
- Environmentally friendly low in embodied energy, recyclable and results in minimal waste
- Concrete masonry products won't rust, rot or corrode
- Strong and weather resistant strong and dense concrete masonry is designed to withstand strong impact
- Design flexibility Breeze Blocks can be used individually or together, and in various layouts to create a unique finish

APPLICATIONS: Wet areas, kitchens, hallways, living areas & feature walls

SIZING: Various
























FINISHING TOUCHES

We supply a vast range of products to add the finishing touches to your walls.

The two key products covered in this section are mouldings and paint. Your walls will set the backdrop for your furniture and soft furnishings. A little extra money spent here is minimal in the overall cost of a build or renovation and will heighten the look, feel and perceived quality of the property.

Image shown features
Walls — Dulux Mt Aspiring Half
Above fireplace — Dulux Manorburn Double
Artwork — 'Windmill Marathon' by Meg Walter

MOULDINGS

PlaceMakers offer a leading range of skirting, architrave, cornice/scotia, and other decorative mouldings suitable for residential and commercial applications. We have options to suit all styles from minimalist to heritage. A little extra spent on mouldings will elevate the finish of your home, taking it to the next level.

PLACEMAKERS MOULDINGS RANGE:

SOLID AND FINGER-JOINTED NZ RADIATA PINE MOULDINGS:

- Available untreated, H3.1 treated and H3.2 treated
- Available un-primed, pre-primed and pre-coated
- · A range of popular profiles kept in stock

MDF:

· Available un-primed or pre-primed

NATIVE TIMBER MOULDINGS:

 A range of legally sourced new and recycled native timber mouldings are available upon request

IMPORTED HARDWOOD TIMBER MOULDINGS:

 We can source a range of responsibly sourced imported timber mouldings such as Cedar and Duralarch


CUSTOM MOULDINGS:

- Decorative character
- Architectural modern

FSC® CoC certified mouldings available upon request







Images supplied by Niagara

PAINT



DULUX® WASH&WEAR®

For a superior washable finish, ensuring your interior walls look freshly painted for years.

The Dulux Wash&Wear formula ensures walls stay looking freshly painted for longer. Dulux has performed rigorous testing to optimise stain resistance, hiding power and toughness to create a product that can be relied upon every day. Dulux Wash&Wear 101 Barrier Technology creates a hardwearing, acrylic finish that allows you to wipe away common marks, scuffs and stains with a wet cloth.

- Exceptional washability
- · Hard-wearing finish that lasts
- Low odour & low VOC at <16g/L tinted & untinted
- · Withstands wear and tear
- Environmental Choice approved

APPLICATIONS: Residential / Commercial / Interior

APPLICATION: Brush, roller or spray application. Suitable for use on all interior walls including high traffic areas such as hallways and family rooms. Suitable for use on properly prepared and primed/ undercoated paper faced wallboard (Gib®), cement, brick, interior timber, set plaster, fibrous plaster, plaster glass, and previously painted surfaces.

SHEENS: Matt, Low Sheen, Semi Gloss and Gloss finish available.





SCAN HERE FOR MORE INFORMATION



DULUX[®] WASH&WEAR[®] +PLUS KITCHEN & BATHROOM

Made with the hard-wearing, stain and mark resistant 101 Barrier Technology, fortified with a powerful mould-inhibitor. This gives exceptional washability and lasting protection to rooms with damp and humid conditions such as kitchens, bathrooms and laundries.

Dulux Wash&Wear +PLUS Kitchen&Bathroom is available in a Low Sheen and Semi Gloss finish and a 10-year guarantee against mould growth.



SCAN HERE FOR MORE INFORMATION



LEVENE® INTERIOR BROADWALL

Available only from PlaceMakers, Levene® Interior Broadwall is a hard-wearing, fast drying paint with low roller spatter and offers a crisp, clean finish for a modern look. It is easy to apply with great coverage and is tintable to Dulux® Colours of New Zealand®.

- Touch dry 30 minutes, recoat after 2 hours
- Hard-wearing
- Smooth finish

APPLICATION: Brush, roller or spray application. Suitable for use on plasterboard, timber, bare set plaster, fibrous plaster and plasterglass. See packaging for preparation details.

SHEENS: Low Sheen and Semi Gloss finish available.

COVERAGE: Up to 16m²/L

Low maintenance, Made in NZ, design flexibility.



SCAN HERE FOR MORE





CHECK OUT THE REST OF OUR CATALOGUE RANGE



placemakers.co.nz/online/catalogues



l<mark>mage shown features</mark> The Brickery Original — San Selmo Reclaimed

PLEASE NOTE

When choosing interior linings for your project it is your responsibility to ensure that you receive sign off from the local authorities to ensure that the product you choose is suitable. PlaceMakers excludes all liability and responsibility of the specification or application of the interior lining.

As such the information in this catalogue is intended to provide general assistance to those interested in projects where wall or ceiling linings are required. Whilst care habeen taken in providing the advice and recommendations in this catalogue, PlaceMakers takes no responsibility for the accuracy or completeness of it. PlaceMakers excludes all liability in relation to the statements and information provided in this catalogue and for any actions taken in religinge on this information.

Products featured in this catalogue may not be stocked in all stores but can easily be ordered in for you. Selected products may be an indent only order process which require a minimum eight-week lead time. Please note the colour, texture and finish of these products may differ slightly from that pictured. All photographic images are intended to provide a general impression only and we recommend you view a sample in store. As some photographs are sourced from overseas they may not reflect compliance with the NZBC in their application and as such should not be relied on. Please seek expert advice from your architect and relevant local authority

Manufacturers and Suppliers product and warranty information is also included in summary form in this catalogue. Please see Suppliers websites for further product warranty and performance information including installation and maintenance instructions.





NOKIHLAND		SILVERDALE	424 7000		3/0 0220	PALMERSIUN NUKIF		MUTUEKA	JZ0 0104	SOUTHERN	
KAITAIA		TAKANINI	268 2950		878 8149			PORT NELSON		ALEXANDRA	
	407 4820				850 0190	WELLINGTON		SAXTON RD		CROMWELL	445 9202
	431 4236							CUDICTCUUDCU			
	470 3970	WARKWORTH	425 8444	WHAKATANE	306 0320		387 8692	CHRISTCHURCH			
							568 5042	CRANFORD STREET			209 0055
AUGULAND		WESTGATE				KAIWHARAWHARA		HORNBY	344 8950		
AUCKLAND										INVERCARGILL	
ALBANY	414 0900	WAIKATO / BAY	OF PLENTY	CENTRAL NORTH	ISLAND	KAPITI		KAIAPOI			
COOK ST	356 2899	CLARENCE ST	838 0716	HAWERA	278 6013			RICCARTON			
		CLAKENCE 31				MASTERTON	377 7504				433 0460
	570 8300		828 2000			PORIRUA	237 9189	CANTERBURY			
NEW LYNN	825 0088	MORRINSVILLE	889 8057	HASTINGS	842 2925	PUKIKUA		ASHBURTON	308 9099	QUEENSTOWN	
											249 7774
	538 0200		575 4009	NEW PLYMOUTH	755 9040	UPPER SOUTH IS	LAND				
PUKEKOHE	237 0020		347 7023	OHAKUNE	385 8414	BLENHEIM	520 6030	TWIZEL	435 3133	WANAKA	443 0080

Products featured may not be available in all stores but as part of our rain check policy can be ordered. Contact your local store for availability

PM995149 | JUNE 2022